DREAMY



MARBLE LOOK

Experience the breath-taking beauty of this innovative porcelain tile, a perfect fusion of elegance and durability. Enhanced with high-definition detail, creating a visual symphony that elevates any space. This is a stunning combination of classic Marble and Ceppo Stone that is not just a flooring solution, but a work of art that brings sophistication and refinement to any project.

Colours: White, Cream, Grey, Antracite

Thickness: 10mm, 20mm

Sizes: 300x300mm, 300x600mm, 600x600mm, 600x1200mm,

400x600x20mm, 600x600x20mm External Paver

Finishes: Surfacetec In/Out and External

Accessories: Pencil Edge Bullnose 400x600mm (20mm thickness)












600x1200mm 8 random faces



DREAMY **CREAM**





O FORMATS O APPLICATIONS O SURFACES O Thickness

 300x300mm
 400x600x20mm

 300x600mm
 Pencil Edge Bullnose

 600x600mm
 600x600x20mm


 600x1200mm
 External Paver

 Surfacetec In/Out Interior Residential 10mm, 20mm Exterior Light Commercial External Accessories Wall Pool Areas Pencil Edge Bullnose 400x600mm (20mm thickness) Floor

600x1200mm 8 random faces







O FORMATS

300x300mm 400x600x20mm 300x600mm Pencil Edge Bullnose 600x600mm 600x1200mm External Paver

Interior Residential Exterior Light Commercial External Wall Pool Areas Floor

O APPLICATIONS

Surfacetec In/Out

SURFACES

O Thickness

10mm, 20mm

Accessories Pencil Edge Bullnose 400x600mm (20mm thickness)




600x1200mm 8 random faces

FLOOR AND OUTDOOR PAVER: SURFACETEC 600x600mm

DREAMY **ANTRACITE**





O FORMATS

O APPLICATIONS

 300x300mm
 400x600x20mm

 300x600mm
 Pencil Edge Bullnose

 600x600mm
 600x600x20mm

 600x1200mm
 External Paver

Floor

Exterior Light Commercial External Pool Areas

Surfacetec In/Out

O SURFACES

O Thickness

10mm, 20mm

Accessories

Pencil Edge Bullnose 400x600mm (20mm thickness)



600x1200mm 8 random faces

Accessories - Pencil Edge bullnose



WHITE ◀ 400x600mm **В** 20mm



CREAM 4 400x600mm **2** 20mm



GREY ◆ 400x600mm **►** 20mm





Pencil Edge Bullnose 400x600mm = 20mm FLOOR: GREY/EXTERNAL PAVER 600x600x20mm, Pencil Edge Bullnose 400x600x20mm

TECHNICAL SPECIFICATIONS

TECHNICAL CHARACTERISTIC	STANDARD TEST METHOD	PRESCRIBED VALUES	MANUFACTURER'S					
MEASUREMENT & SURFACE APPEARANCE								
LENGTH	EN ISO 10545-2	±0.6%	±0.1%					
WIDTH	EN ISO 10545-2	±0.6%	±0.1%					
THICKNESS	EN ISO 10545-2	±5%	±1%					
TRANSMUTATION	EN ISO 10545-2	±0.5%	±0.1%					
PHYSICAL PROPERTIES								
WATER ABSORPTION	EN ISO 10545-3	≤0.5%	≤0.1%					
BREAKING STRENGTH	EN ISO 10545-4	≥1300N	≥1300N					
MODULUS OF RUPTURE	EN ISO 10545-4	≥35N/mm²	≥35N/mm²					
RESISTANCE TO ABRASION	EN ISO 10545-7	_	CLASS 3					
SLIP RESISTANCE, WET PENDULUM TEST METHOD, SLIDER 96	AS 4586-2013/AMDT 1-2017 APPENDIX A	N/A	P4					
SLIP RESISTANCE, OIL-WET INCLINING PLATFORM TEST METHOD	AS 4586-2013/AMDIT 1-2017 APPENDIX D N/A		R10					
CHEMICAL PROPERTIES								
RESISTANCE TO CHEMICALS RESISTANCE TO HOUSEHOLD CHEMICALS AND SWIMMING POOL SALTS	EN ISO 10545-13	MINIMUM GB	PASS					
RESISTANCE TO STAINING	EN ISO 10545-14 when subjected to chemicals	MINIMUM CLASS 3	PASS					

PACKING SPECIFICATIONS

SERIES	SIZES	PCS/CTN	M²/CTN	M²/PLT	CTN / PLT	KG/PLT
DREAMY	600x1200mm	2	1.44	86.4	60	2070
	600x600mm	4	1.44	57.6	40	1240
	300x600mm	8	1.44	57.6	40	1240
	300x300cm	11	0.99	55.44	56	1232
	400x600x20mm	2	0.48	30.72	64	1440
	600x600x20mm	2	0.72	28.8	40	1280







